



	About Darda	04
	Handheld Equipment	10
1	Rock and Concrete Splitters C2 - C12 Combi-Shears HCS8 Hydraulic Power Units	10 18 24
	Concrete Crushers	28
	Concrete Crusher CC260	31
	Concrete Crusher CC340	32
2	Concrete Crusher CC440	33
	Concrete Crusher CC480	34
	Concrete Crusher CC580	35
	Concrete Crusher CC700	36
	Steel Shears and Steel Cutters	44
	Steel Shear CC420 S	47
	Steel Shear CC700 S	48
3	Tank Cutter TC120	52
	Multi Cutter MC200	57
	Multi Cutter MC300	58
	Carrier-operated	
1	Rock Splitters	62
4	Rock Splitters C20	64
	Darda worldwide	68



In addition to hand-held demolition tools, Darda develops and produces a comprehensive range of high-quality attachments for the demolition and recycling sector. All our components are designed with decades of experience especially for use under extreme working conditions.

When developing our environmentally friendly special demolition equipment we work in close cooperation with our customers. Directly and via our solid dealer network all over the world.



We know what you expect from us: performance, quality, reliability and a comprehensive range of services. After all, professionals like you need perfect solutions for every type of work situation.

Your requirements deserve cutting-edge technologies that impact both work results and revenue growth, and are critical to the success of your business. Productivity that gives you a competitive advantage and sets you apart from the competition.

Darda – demolition technology in a class of its own!

Demolition without limits



low noise



low vibration



low dust



eco friendly





Comprehensive service offering



Reliable expertise

With decades of experience in all types of demolition and dismantling projects at home and abroad, Darda is able to offer you the best possible service. We are proud of our committed and well-trained staff, who have been supporting us and our customers for many years. In addition, all Darda distributors regularly participate in extensive training programs to ensure a consistent high standard of service throughout the world.



Fast spare parts delivery


Our efficient spare parts center, combined with a well-equipped service network, ensures effective problem resolution and fast parts delivery – two critical factors in ensuring that dismantling and demolition work is carried out reliably and on schedule. All original Darda spare parts are designed for optimum performance. This ensures longer life and maximum reliability.



10-year


spare parts supply guaranty


That's how long we keep every spare part for your Darda equipment in stock – at least. Darda tools are designed for long and intensive use. You can count on it. Even after 10 years.



Rock and Concrete Splitters

Handheld Equipment







Go to product film



Hydraulic Rock and Concrete Splitters replace blasting and conventional demolition methods. They break down concrete or rock without pressure waves, without vibrations and with very little noise and dust. They have also gained a firm foothold in block extraction in the natural stone industry. For more than 50 years, Darda Rock and Concrete Splitters have been used successfully in over 80 countries around the world. The superior quality, high performance and very long service life of Darda Rock and Concrete Splitters is unsurpassed.


Functional principle

Conventional mechanical methods destroy the structure of the material by external forces. However, rock and concrete can withstand very high compressive forces from the outside. By comparison, resistance towards forces acting from inside towards outside is relatively small. The development of the Darda Rock and Concrete Splitting Equipment was born from this fact.

They work according to the safe wedge principle

First, a hole is drilled with the appropriate depth and diameter, into which the wedge set of the splitting cylinder is then inserted and aligned to determine the splitting direction. Hydraulic pressure then pushes the wedge between the two counter wedges and presses them apart. The effective splitting force of up to 413 tons or 4048 kN destroys the structure of concrete and rock from the inside.

A crack is formed in seconds. Smaller types of rebar in reinforced concrete break off.



Facts

- · Enormous splitting force up to 413 t (4048 kN)
- · Nearly noise free
- · Low dust and low vibration
- · Splitting direction can be set
- · Ideal for confined spaces
- · Easy to use
- · Easy to transport
- · Can be used anywhere
- · Splits in seconds
- · Controlled demolition





Advantages

Economic efficiency

Blasting usually requires the use of barriers as well as other time-consuming and costly safety procedures. An effort that is no longer necessary with Darda Rock and Concrete Splitters, because they do not cause flyrock or similar dangerous situations. Other work can therefore continue in parallel.

Safety

Darda Hydraulic Rock and Concrete Splitters are absolutely safe: no uncontrolled release of forces, flyrock, vibrations or even explosion pressure. Costly safety procedures, which are necessary when demolishing with conventional methods, are no longer necessary.

Environmental friendliness

No vibrations or dust are generated during hydraulic splitting; Darda Rock and Concrete Splitters operate practically without noise. There is no environmental impact. With the Darda Rock and Concrete Splitting Equipment, demolition work can be carried out without disruptions even in densely populated areas or enclosed spaces.

Rugged design

The extremely sturdy design of the Darda Rock and Concrete Splitters guarantees a very long service life even under the toughest operating conditions. Only minimal maintenance work is required.

Flexibility

Darda's Hydraulic Splitters are completely independent of carrier equipment such as excavators. The Splitters and Hydraulic Units are easy to transport. Their use is therefore possible even in difficult to access places.

Easy handling

The equipment is user-friendly and can be operated easily by just one person.

Exact working

In contrast to most conventional methods, Darda Rock and Concrete Splitters make it possible to work very accurately: the splitting direction and splitting course can be set in advance, making it possible to fix the splitting quantity. Material that is not meant to be split off is spared. This makes the Splitters also ideally suited for block quarrying in quarries.

Splitters C2 - C12



A complete Rock and Concrete Splitter consists of three components:

Hydraulic Splitter

The Hydraulic Splitter consists of a control valve, cylinder, front head, and wedge set (one wedge and two counter wedges). The entire Hydraulic Splitter is made of the highest quality aluminum and steel materials to ensure maximum load-bearing capacity and low weight. In a specially developed and complex hardening process, the counter wedges also receive a carbide layer. This makes it possible to transmit the very high forces.

Hydraulic Power Unit

An electric, air, diesel or petrol engine powers a high-pressure hydraulic pump. A pressure relief valve limits the system pressure to 50 MPa (500 bar). Both wheeled and portable units are available. Depending on the model, up to five Splitters can be operated in parallel.

Hydraulic hoses

Rugged multi-layer hoses connect the Splitters to the Hydraulic Power Unit.

Accessories


Enlarging counter wedges

In order to enlarge the resulting crack, the standard counter wedges can be quickly and easily replaced with enlarging counter wedges. After expansion, particularly strong reinforcement can be broken off easily.



Pressure shells

In a drill hole with narrow diameter, the high splitting force acts on a very small surface area. This results in extremely high surface pressure. In case of heavily reinforced concrete, the concrete may sometimes compact during splitting and only an oval drill hole is created. Only short cracks form around the hole. The rebars do not tear off. Two thick, large pressure shells provide the solution. They are inserted into a core bore of \varnothing 100 mm | 4 inch and enclose a wedge set of the splitter. They are also often used in poor quality concrete.



Special Lubricant

During the splitting process, very high forces act on the wedge set. In order to reduce wear, the pressure surfaces of the wedge and the counter wedges must be lubricated regularly. In a long development and test phase, Darda Special Lubricant was proven to significantly reduce the high friction forces and guarantees maximum utilization of the splitting force.





Specifications | Splitters

Туре	Wedge set	Required drill hole diameter ¹	Minimum drill depth	Splitting distance	Splitting force, theoretical	Splitting force, effective	Weight ³	Length Splitting Cylinder	Length wedge set	Article no.
		mm	mm	mm	kN/t	kN/t	kg	mm	mm	
C2S	N	31 - 32	270	9	3490/355	1913 / 195	17	745	140	8381 0402 10
C4E	N	35 - 36	430	10	4524 / 461	2256 / 230	21	995	250	8381 0406 25
C4E	WL	35 - 38	540	14	3267 / 333	1864 / 190	22	1145	400	8381 0406 40
C9	N	45 - 48	410	18 - 53 ²	2995 / 305	1962 / 200	22	1020	230	8381 0409 00
C9	L	48 - 50	580	18 - 53 ²	2995 / 305	1962 / 200	23	1190	400	8381 0409 40
C12	N	45 - 48	610	19 - 60 ²	6061 / 618	3507 / 358	31	1290	380	8381 0412 38
C12	L	45 - 48	680	15 - 44 ²	8082 / 824	4048 / 413	32	1360	450	8381 0412 45
C12	W	45 - 48	550	24 - 80 ²	4849 / 494	3150/321	31	1250	340	8381 0412 50

¹ Smallest diameter is most effectiv









Specifications – Enlarging counter wedges

Туре	Enlarging counter wedges Article no.	Special enlarging counter wedges Article no.
C4E N	3390 0141 03	-
C9 N	3390 0246 11	3390 0246 21
C9 L	3390 0246 31	3390 0246 51
C12 N	3390 0236 00	3390 0280 00
C12 L	3390 0236 21	3390 0280 21
C12 W	3390 0236 11	3390 0280 11

Specifications | Special Lubricant

Quantity/container	Article no.	
1 kg	3391 0942 00	Hazardous material
18 kg	3391 0980 50	Hazardous material

Specifications | Hydraulic hoses

Туре	Length ¹ mm	Number of Splitters	Article no.
S1	10	1	8381 0504 02
S1	20	1	8381 0504 03
S2	10	2	8381 0504 10
S2	20	2	8381 0504 11
S3	20	3	8381 0504 29

¹ Distance between Power Unit and Splitter

Specifications - Pressure shells

Suitable for	Required drill hole diameter mm	Minimum drill depth	Article no.
C9 N	100	410	3390 0357 00
C12 N/W	100	610	3390 0429 00

 $^{^{2}\,\}mathrm{With}$ one enlarging counter wedge and one special enlarging counter wedge

³ Without hydraulic hoses

Splitters C2 - C12

Typical applications and possibilities of use

Different splitter models are available for a wide range of applications:

Splitter models	C2S	C4E	C9	C12
Demolition of concrete and reinforced concrete				
Splitting unreinforced and lightly reinforced concrete			•	•
Splitting reinforced concrete			0	
Splitting in closed rooms and poorly accessible places			•	0
Splitting in confined spaces			•	0
Splitting walls and masonry			•	•
Splitting piles heads			0	
Chimney demolition			•	0
Secondary splitting of large concrete pieces (pre-splitting for recycling plants)			•	0
Underwater demolition			•	0
Demolition of rock and natural stone				
Rock splitting (e.g. in trench work)			0	•
Secondary splitting of boulders	0	•		
Tunnel-driving work		•	•	•
Expansion work in underground mining	0	•	•	•
Secondary splitting	0	•	0	0
Press pipe jacking	•	•	•	
Block quarrying in the natural stone industry				
Marble		•		
Granite	0	•		•
Sandstone			•	
Highly suitable Suitable				

Application fields







Demolition of concrete and reinforced concrete

Demolition of rock and natural stone

Block quarrying in the natural stone industry











Combi-Shears

Handheld Equipment







Go to product film

Combi-Shears HCS8

Cutting, breaking, expanding - all hydraulically

The hand-held, Hydraulic Combi-Shears HCS8 are equipped with the latest cutter and gripper technology and are particularly suitable for coring buildings. They are also well suited for a variety of other applications. One person can easily handle the compact and lightweight device.

The powerful Combi-Shears are fast and very productive. They produce no dust, no vibrations and very little noise. This also makes their indoor use safe and reliable.



The HCS8 basic model is available with four different types of inserts.

Concrete Jaw | HCS8 J

The HCS8 J concrete jaw can be used to dismantle concrete walls up to 15 cm | 6 inches thickness (depending on the compressive strength of the concrete). Useful for demolition of thin partition walls, facade panels or in the renovation of prefabricated buildings.

Brick Jaw | HCS8 B

Equipped with the brick jaw set, the HCS8 B can break through walls up to $32\ cm$ | $12\ inches$ thickness. It replaces the conventional sledgehammer and is much more efficient and user-friendly due to its hydraulic mode of operation.

Sickle Blade | HCS8 S

Equipped with the sickle blade set, the HCS8 S is able to cut pipes, round materials, disconnected power cables, profiles made of sheet metal or wood and steel reinforcements up to 16 mm | 5/8 inch in diameter. The sickle blades are designed to hold the material to be cut and to prevent slippage.

Shear and Expander | HCS8 C

The HCS8 C version is specially designed to expand and separate material. Radiators can be pushed out from the wall, door frames can be broken out, and splitted concrete pieces can be separated. In addition, the HCS8 C also cuts a wide variety of construction materials.











Facts

- · Bites through concrete and masonry with accuracy
- · Cuts metal, cable, wood, sheet metal, rebar etc.
- · Breaks up a wide variety of building materials
- · Versatile uses, e.g. for gutting buildings
- · Vibration-free
- · Nearly dust and noise free
- · Easy-to-handle and lightweight

A complete system for different applications

The inserts can be changed easily in just a few minutes. The HCS8 Combi-Shears complement Darda's Hydraulic Rock and Concrete Splitters perfectly.

Together they can be connected to a Darda Hydraulic Power Unit. The maximum system pressure is 50 MPa (500 bar).

Specifications | Combi-Shears HCS8

Туре	Cutting force	Breaking force	Separating force	Jaw opening	Jaw depth	Weight	Length ⁴	Article no.
	kN/t/lbf	kN / t / lbf	kN / t / lbf	mm / in	mm / in	kg / lb	mm / in	
HCS8 J Concrete Jaw		86 / 8.8 / 19334		170 / 7.0	100 / 4.0	17 / 37	715 / 28	9014 0337 80
HCS8 B Brick Jaw		41 / 4.2 / 9217	27 / 2.8 / 6070	320 / 13.0	105 / 4.0	16/35	795 / 31	9014 0336 80
HCS8 S Sickle Blade ³	267 / 27.2 / 60024			90 / 4.0	80/3.0	15/33	660/26	9014 0335 80
HCS8 C Shear 1	267 / 27.2 / 60024		70 / 7 / 15726	250 2 / 9 7/8 2		15/33	720 / 28	9014 0334 80

¹ Cutting capacity::

Ø 16 mm | 0.6 in

² Jaw opening "expanding"

³ Cutting capacity:

Ø 60 x 1.5 mm | 2.4 x 0.1 in 80 x 80 x 3 mm | 3.1 x 3.1 x 0.1 in ⁴ Without hydraulic hoses

L 40 x 40 x 4 mm | 1.6 x 1.6 x 0.2 in O Ø 40 x 2 mm | 1.6 x 0.1 in



Combi-Shears

Typical applications and possibilities of use

Functional description

The HCS8 Combi-Shears develop a high cutting or crushing force when closing the shears or jaws. A high breaking force is also generated when the tools are opened. Both are optimally utilized with the HCS8 Combi-Shears. Closing and opening can be accurately controlled via the control valve integrated into the device body. The working process can be controlled at all times.



Twice as fast through brick and concrete

"Without the powerful HCS8 Combi-Shear from Darda, the demolition work would have taken about twice as long," confirms Mr. Haberer, owner of Rolf Haberer GmbH in Geisingen/Germany. His company was entrusted with the demolition of masonry walls and concrete balustrades in the course of the reconstruction of surgical facilities. The high demolition power, rapid working mode, low noise operation and low dust load were the main advantages of using the HCS8 Combi-Shear.

The most economical option

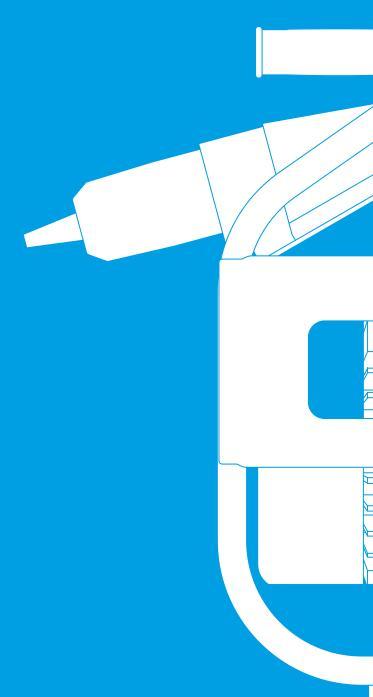
The HCS8 Combi-Shears are always preferred when, for example, excavators with appropriate attachments cannot be used on scaffolding, the use of a special crane with a concrete crusher is complicated and too expensive, or when blasting is not feasible. Especially when surrounding buildings and objects must not be damaged and business should continue undisturbed.






Hydraulic Power Units

Handheld Equipment





Hydraulic Power Units

The reliable companions

Our Hydraulic Power Packs are available in four different power systems. Depending on your requirements and demands, you will find the right solution!



AP2 | Air motor



BP2 | Gasoline engine



EP2 | Electric motor



D4 E | Diesel engine

With the exception of the mobile diesel version, the basic model is identical for all portable units. All variants are equipped with the latest, perfected technology and upgraded with convenient and profitable details.

All Darda Splitters and Combi-Shears can be combined with any of the four available power systems.

General information on portable Power Units

- · Two-stage pump (low pressure and high pressure)
- · Oil filter in return line
- · Oil filler neck with sieve
- · Portable
- · Mobile due to transport wheels and extendable handle bar
- · Manifold block with pressure gage
- · Oil level indicator with temperature display
- · Connection of three devices possible
- · Possibility of securing against start-up by third parties (accident prevention)
- · Complies with Directive 2000/14/EC (noise emission)

Accessories



Carrying aid for two persons



Safety box (GFCI ground fault circuit interrupter)



Quick couplings

Specifications | Hydraulic Power Units

Туре	Power system	Weight	Length	Width	Height	Flow rate Low- pressure stage	Flow rate High- pressure stage	Filling capacity, oil tank	LWA	Article no.
		kg / lb	mm / in	mm / in	mm / in	l/min / gal/min	l/min / gal/min	l / gal	dB	
AP2	Compressed air ¹	40/88	600/24	398 / 16	426 / 17	5.0 / 1.3	1.6 / 0.4	5.0 / 1.3	92	8381 0503 54
BP2	Gasoline	45/99	600/24	398 / 16	426 / 17	5.0 / 1.3	1.6 / 0.4	5.0 / 1.3	101	8381 0503 39
EP2 400V	Electric ²	45/99	600/24	398 / 16	426 / 17	5.0 / 1.3	1.6 / 0.4	5.0 / 1.3	92	8381 0503 47
EP2 230V	Electric ²	50 / 110	600/24	398 / 16	426 / 17	5.0 / 1.3	1.6 / 0.4	5.0 / 1.3	92	8381 0503 51
EP2 110V	Electric ²	50 / 110	600/24	398 / 16	426 / 17	5.0 / 1.3	1.6 / 0.4	5.0 / 1.3	92	8381 0503 52
D4	Diesel	137 / 302	1180 / 46	720 / 28	730 / 29	=	5.4 / 1.4	10.0 / 2.6	-	8381 0502 40
D4E	Diesel	156 / 344	1180 / 46	720 / 28	730 / 29	-	5.4 / 1.4	10.0 / 2.6	-	8381 0502 41
1 May O	7 Mna (7 har) air c	onsumption 47	. 105 m ³ /h	2 50 Hz						

¹ Max. 0.7 Mpa (7 bar), air consumption 47 - 195 m³/h

Specifications | Power systems | Power Units (portable)

AP2 Air motor	BP2 Gasoline engine	EP2 Electric motor
Max. 0.7 Mpa (7 bar), air consumption 47 - 195 m³/h	Gasoline E10 unleaded, 91 Octane (ROZ)	400 V, 2.5 A, 3~, 50 Hz, plug CEE 16 A 230 V, 6.5 A, 1~, 50 Hz, plug CEE 16 A 110 V, 14.2 A, 1~, 50 Hz, plug CEE 16 A
Maintenance unit consisting of compressed air filter with automatic condensate drain and oil nebulizer Silencer Rugged air motor Ball valve with DN 20 claw coupling Up to three device connections possible	Honda gasoline engine (professional) Complies with CARB/EPA environmental and occupational health and safety guidelines The carburetor can be easily modified for continuous operation at altitudes above 1500 m Up to three device connections possible	Thermal motor protection (overheating protection for the motor) Undervoltage release (the motor does not restart automatically after a power failure) Plug with phase inverter (to change the direction of motor rotation) Suitable for indoor use
Specifications Power system Power Ur	· Up to three device connections possible	

D4 | Diesel engine


Diesel engine 3 - 7.5 kW Max. torque: 24.9 Nm

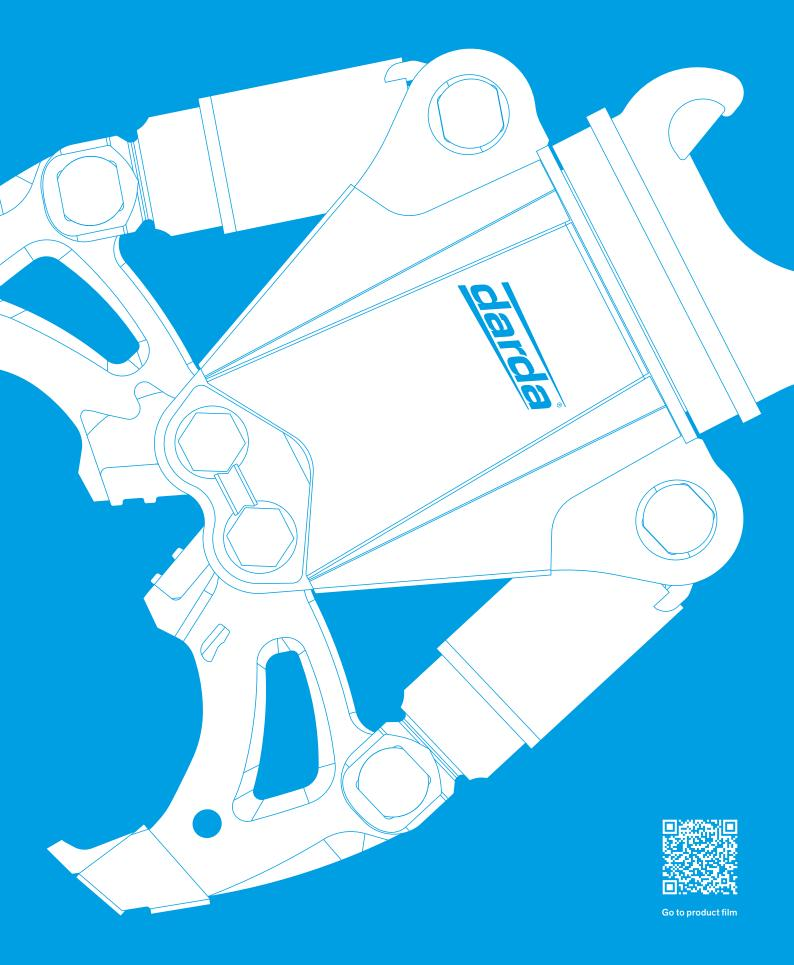
- · Exhaust gas limit value certified according to EU 2016/1628 Stage 5
- · Rugged Hatz brand engine with worldwide support
- $\cdot \ \text{Very rugged and tilt resistant steel frame} \\$

- · Up to five device connections possible
- · Side mounting for transport of Splitters
- \cdot Ideal for daily use in natural stone quarrying

Concrete Crushers

Attachments





Concrete Crushers CC260 - CC700

Attachments for Brokk demolition robots and excavators from 1.2 to 15 tons

High-quality materials and the special pressure booster system designed and developed by Darda enable the Darda Concrete Crushers to achieve a high crushing force with a minimum weight. This makes them suitable for small carriers for which conventional crushers are too heavy. Thanks to their large opening width, they can break off very thick concrete pieces and also handle super hard and heavily reinforced concrete, which would otherwise only

be possible with much larger crushers.

Best power-to-weight ratio on the market

True powerhouses

- Ality materials and the special pressure booster system
 I and developed by Darda enable the Darda Concrete
 I to achieve a high crushing force with a minimum weight.

 The optimal attachment for every weight class
 Rugged booster system made by Darda
 - · Extremely large jaw openings
 - · Maintenance-friendly
 - · Stable in value

Pivot bearing for 360° rotation Optional with hydraulic rotary drive darda Integrated pressure booster Exchangeable rebar blades Additional crushing tips (optional) Exchangeable crushing tips

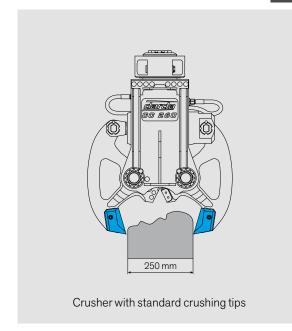
Great power in a small size



Specifications | Concrete Crusher CC260

Dimensions and weight				
Length x Width x Height	700 x 550 x 200 mm	28 x 22 x 8 in		
Jaw opening	250 mm	10 in		
Weight ¹	74 kg	160 lb		
Carriers				
Recommended carrier weight, max. ²	1.2 t	2650 lb		
Recommended Brokk machine Brokk 70				
Hydraulic connection				
Connection pressure, min.	15.5 MPa (155 bar)	2248 psi		
Connection pressure, max.	25 MPa (250 bar)	3626 psi		
Oil flow, max.	30 I/min	8 gal/min		
Operating pressure	50 MPa (500 bar)	7252 psi		
Power output				
Crushing force, max.	220 kN (22 t)	49000 lbf		
Cutting force, max.	420 kN (43 t)	94000 lbf		
Cutting capacity, max.	1x Ø 16 mm	5/8 in		
Ordering information				
Article no. 1	9033 0262 80			

 $^{^{1}}$ Without mounting plate 2 Depending on carrier lifting capacity



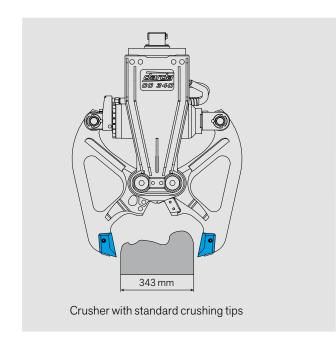
Flyweight champion



Specifications | Concrete Crusher CC340

Dimensions and weight				
Length x Width x Height	877 x 715 x 334 mm	34 x 28 x 13 in		
Jaw opening	343 mm	14 in		
Weight ¹	150 kg	330 lb		
Carriers				
Recommended carrier weight, max. 2	1.5 - 2.7 t	3310 - 5950 lb		
Recommended Brokk machines Brokk 110 / 120D				
Hydraulic connection				
Connection pressure, min.	16.5 MPa (165 bar)	2393 psi		
Connection pressure, max.	25 MPa (250 bar)	3626 psi		
Oil flow, min max.	25 - 100 I/min	7 - 27 gal/min		
Operating pressure	47 MPa (470 bar)	6817 psi		
Power output				
Crushing force, max.	360 kN (37 t)	81000 lbf		
Cutting force, max.	950 kN (97 t)	214000 lbf		
Cutting capacity, max.	1x Ø 30 mm	1 1/4 in		
Ordering information				
Article no. 1	9033 0340 80			

 $^{^{1}}$ Without mounting plate 2 Depending on carrier lifting capacity



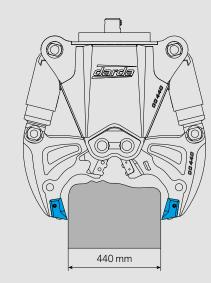
The latest generation



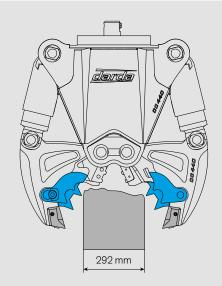
Specifications | Concrete Crusher CC440

Dimensions and weight		
	868 x 846 x 330 mm	35 x 33 x 13 in
Length x Width x Height		
Jaw opening	440 mm	17 in
Weight 1	235 kg	520 lb
Carriers		
Recommended carrier weight, max. ²	2.5 - 4.5 t	5510 - 9920 lb
Recommended Brokk machine	Brokk 170	
Hydraulic connection		
Connection pressure, min.	17.5 MPa (175 bar)	2538 psi
Connection pressure, max.	25 MPa (250 bar)	3626 psi
Oil flow, min max.	40 - 100 l/min	11 - 27 gal/min
Operating pressure	50 MPa (500 bar)	7252 psi
Power output		
Crushing force A, max.	431 kN (44 t)	97000 lbf
Crushing force B, max. (optional)	568 kN (58 t)	128000 lbf
Cutting force, max.	1560 kN (159 t)	351000 lbf
Cutting capacity, max.	1x Ø 30 mm	1 1/4 in
Ordering information		
Article no. 1	9033 0440 80	

¹ Without mounting plate ² Depending on carrier lifting capacity



Crusher with standard crushing tips



Crusher with additional crushing tips



360° Hydraulic rotary drive



Additional crushing tip

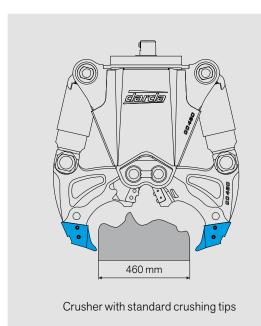
Compact and powerful

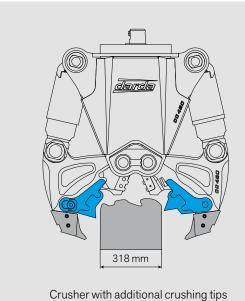


Specifications | Concrete Crusher CC480

Dimensions and weight		
Length x Width x Height	903 x 857 x 330 mm	36 x 33 x 13 in
Jaw opening	460 mm	18 in
Weight ¹	275 kg	610 lb
Carriers		
Recommended carrier weight, max. ²	4 - 6 t	8820 - 13230 lb
Recommended Brokk machine	Brokk 200	
Hydraulic connection		
Connection pressure, min.	17.5 MPa (175 bar)	2538 psi
Connection pressure, max.	25 MPa (250 bar)	3626 psi
Oil flow, min max.	40 - 100 l/min	11 - 27 gal/min
Operating pressure	50 MPa (500 bar)	7252 psi
Power output		
Crushing force A, max.	490 kN (50 t)	110000 lbf
Crushing force B, max. (optional)	667 kN (68 t)	150000 lbf
Cutting force, max.	1834 kN (187 t)	412000 lbf
Cutting capacity, max.	1x Ø 30 mm	1 1/4 in
Ordering information		
Article no. 1	9033	048080







0 1



360° Hydraulic rotary drive



Additional crushing tip

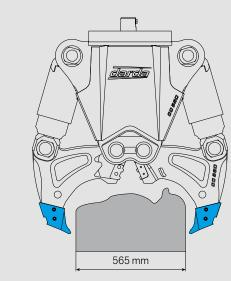
The reliable powerhouse



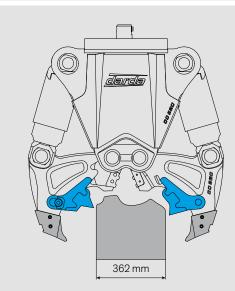
Specifications | Concrete Crusher CC580

Dimensions and weight		
Length x Width x Height	967 x 934 x 400 mm	38x36x16 in
Jaw opening	565 mm	22 in
Weight ¹	360 kg	790 lb
Carriers		
Recommended carrier weight, max. 2	5.5 - 9 t	12130 - 19840 lb
Recommended Brokk machine	Brokk 300	
Hydraulic connection		
Connection pressure, min.	17.5 MPa (175 bar)	2538 psi
Connection pressure, max.	25 MPa (250 bar)	3626 psi
Oil flow, min max.	40 - 100 l/min	11 - 27 gal/min
Operating pressure	50 MPa (500 bar)	7252 psi
Power output		
Crushing force A, max.	530 kN (54 t)	119000 lbf
Crushing force B, max. (optional)	814 kN (83 t)	183000 lbf
Cutting force, max.	2324 kN (237 t)	523000 lbf
Cutting capacity, max.	1x Ø 30 mm	1 1/4 in
Ordering information		
Article no. 1	9033 0580 80	

¹ Without mounting plate ² Depending on carrier lifting capacity



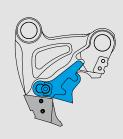
Crusher with standard crushing tips



Crusher with additional crushing tips



360° Hydraulic rotary drive



Additional crushing tip

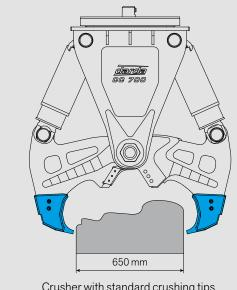
The strongest in its weight class



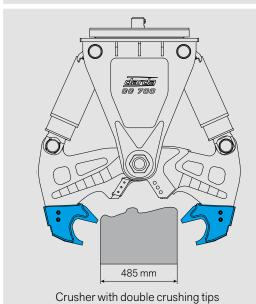
Specifications | Concrete Crusher CC700

Dimensions and weight		
Length x Width x Height	1226 x 1140 x 320 mm	48 x 45 x 13 in
Jaw opening	650 mm	26 in
Weight ¹	535 kg	1180 lb
Carriers		
Recommended carrier weight, max. 2	7 - 15 t	15430 - 33060 lb
Recommended Brokk machines	Brokk 500 / 520D	
Hydraulic connection		
Connection pressure, min.	17.5 MPa (175 bar)	2538 psi
Connection pressure, max.	25 MPa (250 bar)	3626 psi
Oil flow, min max.	25 - 100 l/min	7 - 27 gal/min
Operating pressure	50 MPa (500 bar)	7252 psi
Power output		
Crushing force A, max.	680 kN (70 t)	153000 lbf
Crushing force B, max. (optional)	1141 kN (116 t)	256000 lbf
Cutting force, max.	2174 kN (222 t)	489000 lbf
Cutting capacity, max.	1x Ø 30 mm	1 1/4 in
Ordering information		
Article no. 1	9033	0700 80

² Depending on carrier lifting capacity ¹ Without mounting plate



Crusher with standard crushing tips



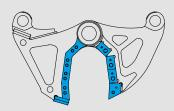


360° Hydraulic rotary drive



Multi crushing tip

Double crushing tip



Jaw set / Steel Shear

Summary table

Туре		Jaw opening	Crushing force	Cutting capacity	Weight	Recommended carrier weight, max.
		mm / in	kN / lbf	Ø mm / in	kg / lb	t/lb
CC260		250 / 10	220 / 49000	16/0.6	74 / 160	1.2 / 2650
CC340		343/14	360 / 81000	30 / 1.1	150 / 330	1.5 - 2.7 / 3310 - 5950
CC440		440 / 17	431 / 97000	30 / 1.1	235 / 520	2.5 - 4.5 / 5510 - 9920
CC440 Incl. hydraulic rotary drive	inch	440 / 17	431 / 97000	30 / 1.1	280 / 620	2.5 - 4.5 / 5510 - 9920
CC480		460 / 18	490 / 110000	30 / 1.1	275 / 610	4-6/8820-13230
CC480 Incl. hydraulic rotary drive		460 / 18	490 / 110000	30 / 1.1	320/710	4-6/8820-13230
CC580		565 / 22	530 / 119000	30 / 1.1	360/790	5.5 - 9 / 12130 - 19840
CC580 Incl. hydraulic rotary drive		565 / 22	530 / 119000	30 / 1.1	420 / 930	5.5 - 9 / 12130 - 19840
CC700		650/26	680 / 153000	30 / 1.1	535 / 1180	7 - 15 / 15430 - 33060
CC700 Incl. hydraulic rotary drive	13 H 3	650/26	680 / 153000	30 / 1.1	595 / 1310	7 - 15 / 15430 - 33060

Mounting plates | Options | Article numbers

Common mounting plates | Article numbers

Туре		BROKK Type	BROKK Mounting kit	Mounting base plate	Mounting plate Lehnhoff	Mounting plate Verachtert	Mounting plate OilQuick
CC260		70	6260 0060 80	6320 0091 00	MS01 8015 0010 80	CW-00 8015 0116 80	
CC340		110 120D	3391 6041 80	6340 0100 00	MS01 8015 0227 80 MS03 8015 0228 80	CW-05 8015 0074 80	
CC440		170	6420 0160 82	8015 0420 00	MS03 8015 0421 80 MS08 8015 0426 80	CW-05 8015 0076 80 CW-10 8015 0212 80	
CC480		200	6480 0200 80	8015 0420 00	MS03 8015 0421 80 MS08 8015 0426 80	CW-05 8015 0076 80 CW-10 8015 0212 80	
CC580		300	6520 0260 80	6560 0251 80	MS03 8015 0070 80 MS08 8015 0030 80	CW-05 8015 0077 80 CW-10 8015 0078 80 CW-30/40 8015 0220 80	OQ-45-5 8015 0430 80
CC700	unting plates for vario	500 520D	6700 0400 80	8015 0700 10	MS08 8015 0723 80 MS10 8015 0722 80	CW-10 8015 0724 80 CW-20 8015 0721 80	OQ-45-5 8015 0430 80 OQ-60 8015 0428 80 OQ-65 8015 0728 80

Additional mounting plates for various carriers on request.

Options | Article numbers

Туре		360° Hydraulic rotary drive	Additional crushing tips / Double crushing tips	Multi crushing tips	Jaw set / Steel Shear
CC260		-	-	_	_
CC340		-	-	-	-
CC440		6420 0700 80	6420 0436 80	-	-
CC480		6420 0700 80	6520 0436 80	-	-
CC580	- Taran	6700 0700 80	6520 0436 80	-	-
CC700	X=X	6700 0700 80	6700 0436 80	6700 0404 80	6700 0735 80

Typical applications and possibilities of use

Class instead of mass

The partial demolition of buildings often poses a great challenge because part of the structure must remain intact. These challenges can be mastered with flying colors using standard carriers or a Brokk Demolition Robot equipped with Darda Concrete Crushers.

Advantages

A working method that is as low noise, low dust and low vibration as possible and a high safety standard with regard to the remaining parts of the building.





Typical applications and possibilities of use

David vs. Goliath in demolition

In the sensitive top-down demolition of high-rise buildings, the use of Darda Concrete Crushers has repeatedly proven to be the best and most effective method. Conventional demolition methods are often not possible due to strict noise, dust and vibration regulations. And their usability and high level of control also make them indispensable in chimney demolition.







Typical applications and possibilities of use




Rapid demolition in confined spaces

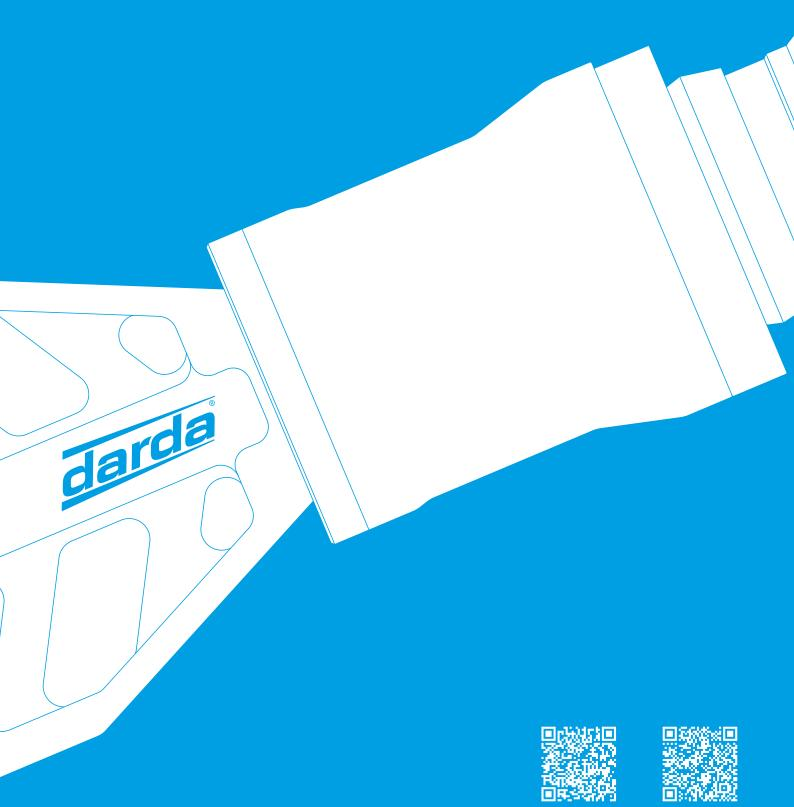
What are the options when a relatively large amount of extremely hard, reinforced concrete has to be demolished in basement rooms with limited access and space? And - as always - in the shortest possible time? With their sensational power to weight ratio, Darda Crushers are the number one problem solver whenever there is little space available at the demolition site or large tools cannot be used, but still a lot of power is required.



Steel Shears and Steel Shear Cutters

Attachments







Go to product film Multi Cutter

Steel Shears CC420 S / CC700 S

Maximum power for the best cut

High-quality materials and the special pressure booster system designed and developed by Darda enable the Darda Steel Shears to achieve high cutting power with minimum weight. Thanks to its large jaw opening, even large sheet metal profiles can be cut easily and safely where other shears fail.

For carriers from 3 - 15 tons.

360° Rotary Drive

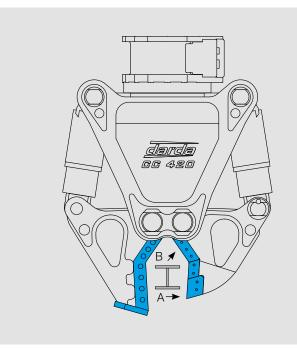
For precise positioning of the Shear

Pivot bearing for

360° rotation Hydraulic rotary drive darda Integrated CC 700 pressure booster Exchangeable CC700 S: convertible cutting heads to Concrete Crusher

Facts

- · Extremely powerful even on small carriers
- · Ideal for indoor use
- · Exchangeable cutting heads
- $\cdot \ \text{Cutting power independent of carrier}$
- · Large jaw opening for easy positioning
- · Ideal for cutting large steel pipes
- · 360° rotary drive for precise positioning of the shear



Specifications | Steel Shear CC420 S

Dimensions and weights		
Length x Width x Height	1058 x 794 x 340 mm	42 x 31 x 13 in
Jawopening	145 mm	6 in
Cutting depth, approx.	279 mm	11 in
Weight 1	275 kg	610 lb
Carriers		
Recommended carrier weight, max. ²	3-6t	6610 - 33060 lb
Recommended Brokk machines	Bro	kk 200 / 300
Hydraulic connection		
Connection pressure, min.	17.5 MPa (175 bar)	2538 psi
Connection pressure, max.	25 MPa (250 bar)	3626 psi
Oil flow, min max.	25 - 100 l/min	7 - 25 gal/min
Rotary drive connection pressure, max.	20 MPa (200 bar)	2901 psi
Rotary drive oil flow, max.	50 I/min	13 gal/min
Operating pressure	50 MPa (500 bar)	7252 psi
Power output		
Cutting force A, max.	401 kN (41 t)	90000 lbf
Cutting force B, max.	740 kN (75 t)	166000 lbf
Cutting capacity (selection of profiles)		
☐ DIN 1025 - S235 - IPE 120		
U DIN 1026 - S235 - U 140		
H DIN 1025 - S235 - HEA 120		
L EN 10056 - S235 - 150 x 100 x 10 mm 5.9 x 3.9 x 0.4 in		
☐ EN 10219 - S235JRH - 139,4 x 8 mm 5.5 x 0.3 in		
Ordering information		
Article no. 1	90	33 0420 85

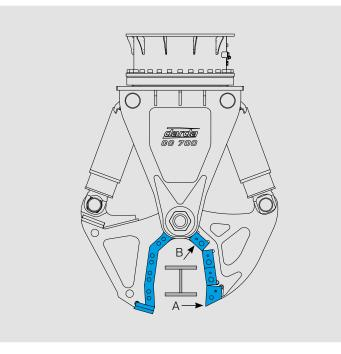
¹ Without mounting plate

Mounting plates for various carriers on request.

 $^{^{\}rm 2}$ Depending on carrier lifting capacity

Facts

- · Extremely powerful even on small carriers
- · Ideal for indoor use
- · Exchangeable cutting heads
- $\cdot \ \ \text{Cutting power independent of carrier}$
- · Large jaw opening for easy positioning
- · Ideal for cutting large steel pipes
- · 360° rotary drive for precise positioning of the shear



Specifications | Steel Shear CC700 S

Dimensions and weights		
Length x Width x Height	1475 x 1037 x 562 mm	58 x 41 x 22 in
Jaw opening	268 mm	11 in
Cutting depth, approx.	359 mm	14 in
Weight ¹	625 kg	1380 lb
Carriers		
Recommended carrier weight, max. ²	7 - 15 t	15430 - 33060
Recommended Brokk machines	Brokk 500	/520D/800
Hydraulic connection		
Connection pressure, min.	17.5 MPa (175 bar)	2538 psi
Connection pressure, max.	25 MPa (250 bar)	3626 psi
Oil flow, min max.	25 - 100 l/min	7 - 27 gal/min
Rotary drive connection pressure, max.	20 MPa (200 bar)	2901 psi
Rotary drive oil flow, max.	70 I/min	18 gal/min
Operating pressure	50 MPa (500 bar)	7252 psi
Power output		
Cutting force A, max.	647 kN (66 t)	145000 lbf
Cutting force B, max.	1840 kN (188 t)	410000 lbf
Cutting capacity (selection of profiles)		
☐ DIN 1025 - S235 - IPE 200		
U DIN 1026 - S235 - U 200		
H DIN 1025 - S235 - HEA 200		
L EN 10056 - S235 - 160 x 80 x 12 mm 6.3 x 3.1 x 0.5 in		
O EN 10216 - X5CrNi18-10 - 168 x 7 mm (stainless steel) 6.6 x 0.3 in		
☐ EN 10219 - S235JRH - 140 x 80 x 8 mm 5.5 x 3.1 x 0.3 in		
Ordering information		
Article no. 1	9033	0700 82

¹ Without mounting plate ² Depending on carrier lifting capacity

Mounting plates for various carriers on request.



Steel Shears CC420 S / CC700 S

Typical applications and possibilities of use


Whether as an attachment on an excavator, truck crane or Brokk demolition robot: This strong and rugged Steel Shears can master many different tasks – even the exceptional ones! Anything is possible: like the scrapping of plane wrecks at an air base as seen here.





Risk of explosion in an underground cavern storage facility – how can the aboveground pipe system be safely and quickly dismantled? The Darda CC700 S Steel Shear makes this type of work possible.

Concrete Crushers are frequently used in all types of demolition work and often need to be supported by cutting tools that can be flexibly equipped or exchanged. The CC700 S Steel Shear can be converted to a Concrete Crusher and vice versa.



Tank Cutter TC120

Continuous cutting

The high-performance Tank Cutter is ideal for indoor use due to the pressure booster system designed and developed by Darda, even with small carriers of the 3 to 8 ton class.

Steel tanks and plates up to 15 mm | 0.6 inches thickness can be reliably cut "cold" using the carrier-operated Tank Cutter. Increase your productivity and even cut up coated tanks with residual contents worry-free.

60 t Cutting force

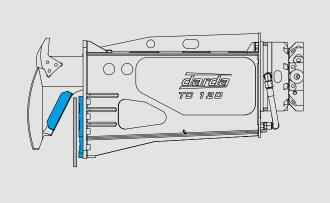
The Troubleshooter

360° Hydraulic rotary drive



Facts

- · Cold cut alternative to flame cutting or abrasive cutting
- · Ideal for dismantling tanks and plates in buildings
- · Adjustable blade clearance for thick and thin sheet metal gages
- · Exchangeable blades
- · Up to 20 cm | 8 inches per cut
- · Maintenance-friendly and rugged



Specifications | Tank Cutter TC120

Dimensions and weights		
Length x Width x Height	1200 x 430 x 528 mm	47 x 17 x 21 in
Jawopening	125 mm	5 in
Weight ¹	270 kg	600 lb
Carriers		
Recommended carrier weight ²	3-8t	6610 - 17640 lb
Recommended Brokk machines	Brol	kk 200 / 300
Hydraulic connection		
Connection pressure, min.	17.5 MPa (175 bar)	2538 psi
Connection pressure, max.	25 MPa (250 bar)	3626 psi
Oil flow, min max.	25 - 100 I/min	7 - 27 gal/min
Rotary drive connection pressure, max.	25 MPa (250 bar)	3626 psi
Rotary drive oil flow, max.	50 l/min	13 gal/min
Operating pressure	42 MPa (420 bar)	6092 psi
Power		
Cutting force, max.	660 kN (60 t)	132000 lbf
Cutting capacity (selection of profiles)		
— VA2	t = 12 mm	0.5 in
— \$355	t =15 mm	0.6 in
0	Ø 95 x 5 mm	3.7 x 0.2 in
Ordering information		
Article no. 1	90	14 0381 00

¹ Without mounting plate

 $\label{thm:mounting plates for various carriers on request.}$

 $^{^{\}rm 2}$ Depending on carrier lifting capacity

Tank Cutter TC120

Typical applications and possibilities of use



Finally: safe cold cutting

The Darda TC120 opens up completely new markets! Demolition and recycling professionals are enthusiastic about the functionality of the innovative, carrier-operated cutting tool for mini-excavators in the 3 to 8 ton class as well as for the Brokk 200 and 300 demolition robots. During continuous cutting, the Tank Cutter is held securely in the cutting gap. Even curved cuts are possible with the conical neck. The punched cutting gap is approx. 5 cm | 2 inches. Coated or uncoated tanks, steel walls, plates, pipelines etc. can be cut easily and effectively.



Multi Cutters MC200 / MC300

Simply the right way of cutting

Darda Multi Cutters, the universal cutting tools with a maximum jaw opening of 350 mm | 14 inches, are true champions of building coring work. They cut supply lines and pipes, cables, steel beams and much more.

For carriers from 1.2 - 9 tons.

Slim design

Easy handling



00

360° Hydraulic rotary drive

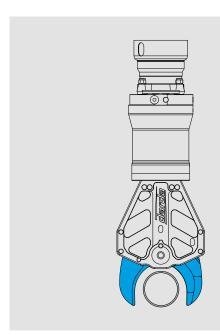
Slim design

Exchangeable cutting blades on MC300 Easy to regrind on MC200

Multi Cutter MC200

Break-up work at a high level





Facts

- \cdot 50 t | 110200 lbf cutting force
- · Ideal for building core removal
- · Simple regrinding of blades
- · High productivity
- · Low wear costs

Specifications | Multi Cutter MC200

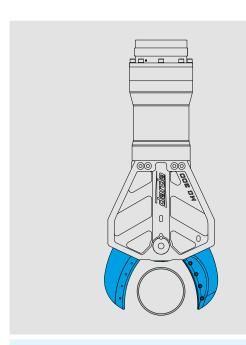
Dimensions and weight					
Length x Width x Height		1008 x 245 x 334 mm	40 x 10 x 13 in		
Jaw opening		200 mm	8 in		
Weight ¹	Weight ¹		280 lb		
Carriers					
Recommended carrier weight, ma	ax. ²	1.2 - 2.8 t	2650 - 6170 lb		
Recommended Brokk machines			Brokk 110 / 120D / 170		
Hydraulic connection					
Connection pressure, min.		17.5 MPa (175 bar)	2538 psi		
Connection pressure, max.		25 MPa (250 bar)	3626 psi		
Oil flow, min max.		25 - 90 I/min	7 - 24 gal/min		
Rotary drive connection pressure	, max.	25 MPa (250 bar)	3626 psi		
Rotary drive oil flow, max.		50 l/min	13 gal/min		
Operating pressure		19 MPa (190 bar)	2756 psi		
Power output					
Cutting force, max.		490 kN (50 t)	110200 lbf		
Cutting capacity (selection of p	rofiles)				
● Ø 150 mm	6 in				
100 x 55 x 6.3 mm	3.9 x 2.5 x 0.2 in				
○ Ø90×4 mm	3.5 x 0.2 in				
- 80 x 8 mm (stainless steel) 3.1 x 0.3 in (stainless steel)					
Ordering information					
Article no. 1			9014 0390 00		

¹ Without mounting plate

Multi Cutter MC300

Highest cutting force with low weight





Facts

- \cdot 60 t | 132600 lbf cutting force
- \cdot Ideal for building core removal
- · Simple regrinding of blades
- · High productivity
- · Low wear costs

Specifications | Multi Cutter MC300

Dimensions and weight					
Length x Width x Height		1275 x 300 x 538 mm	50 x 12 x 21 in		
Jaw opening		350 mm	14 in		
Weight ¹		290 kg	640 lb		
Carriers					
Recommended carrier weight, max	K. ²	2.5 - 9 t	5510 - 19840 lb		
Recommended Brokk machines			Brokk 200 / 300		
Hydraulic connection					
Connection pressure, min.		17.5 MPa (175 bar)	2538 psi		
Connection pressure, max.		25 MPa (250 bar)	3626 psi		
Oil flow, min max.		25 - 100 I/min	7 - 27 gal/min		
Rotary drive connection pressure,	max.	25 MPa (250 bar)	3626 psi		
Rotary drive oil flow, max.		50 I/min	13 gal/min		
Operating pressure		18 MPa (180 bar)	2611 psi		
Power output					
Cutting force, max.		590 kN (60 t)	132600 lbf		
Cutting capacity (selection of pr	ofiles)				
● Ø 180 mm	7 in				
120 x 64 x 6.3 mm	4.7 x 2.5 x 0.2 in				
O Ø 140 x 4.85 mm	5.5 x 0.2 in				
— 80 x 15 mm (stainless steel)	3.1 x 0.6 in (stainless steel)				
Ordering information					
Article no. 1			9014 0400 79		




Multi Cutters MC200 / MC300

Typical applications and possibilities of use

The carrier-operated Multi Cutters offer a high power/weight ratio in a slim and compact design. With this, Darda covers the wide range of requirements for a lightweight, economical steel cutting tool for small carriers to be used in difficult to access places.

The Multi Cutters stand for safe and efficient cutting of steel material, utility lines and cables in a variety of industries including demolition, core removal, construction and nuclear. Due to their low weight, they can tear down installations and do lift work without affecting the stability of the Brokk machine or excavator. The 360° rotary drive enables precise positioning.

This modern tools open up new possibilities for you, especially in terms of speed and safety. Because as a demolition specialist, you are very often dependent on compact size and low weight, but you cannot do without power and performance.











Carrieroperated Rock Splitters

Attachments







Go to product film

Rock Splitters C20

Carrier-operated splitting – safe and highly productive

The Hydraulic Rock Splitters convince with their high productivity and safety in operation. With a high splitting force that is independent of the input pressure and a slim yet rugged design, they are designed for a wide range of rock demolition applications. The Rock Splitters are also ideal for use in confined conditions, such as tunnel, trench or foundation work.

Depending on type and composition of the rock, there are two possible lengths of wedge set to choose from. For horizontal and vertical use with diverse and special splitting requirements. And best of all: Due to the automatic lubrication system, no manual greasing of the wedge set is necessary.

For carriers from 5 - 7 tons.

Three different mounting options

Up to 1800 t

splitting force

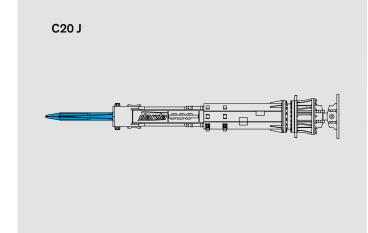
Integrated automatic wedge lubrication system

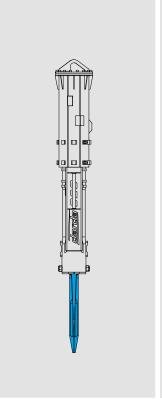
Wedge set in two sizes

C20 V

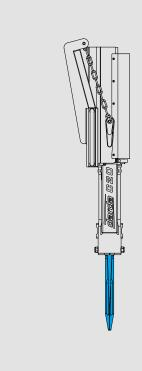
Facts

- $\cdot \ \, \text{Easy replacement of wear parts}$
- · Rotatable and very maneuverable
- · Automatic wedge lubrication
- $\cdot \ \text{Multiple mounting options}$
- · Lowest power-to-weight ratio on the market





C20 C



Specifications | Rock Splitters C20

Dimensions and weight		Vertical	Horizontal	
	C20 C	C20 V	C20 J	
Length ¹ x Width x Height	1720 x 305 x 394 mm 68 x 12 x 16 in	1833 x 721 x 557 mm 72 x 28 x 22 in	2153 x 450 x 420 mm 85 x 18 x 17 in	
Weight with N-wedge set ²	285 kg 630 lk	390 kg 86	0 lb 375 kg 830 lb	
Carriers				
Recommended carrier weight ³		5-7t	11000 - 16000 lb	
Recommended Brokk machines		Brokk 300 / 500	/520D	
Hydraulic connection				
Connection pressure, min.		17.5 MPa (175 bar)	2538 psi	
Connection pressure, max.		25 MPa (250 bar)	3626 psi	
Oil flow, min max.		25 - 100 I/min	27 gal/min	
Operating pressure		50 MPa (500 bar)		
Wedge set				
Wedge set length N / L		640 / 840 mm		
Drillhole diameter		76 mm		
Drillhole depth N / L, min.		750 / 950 mm		
Splitting distance N / L		22 / 25 mm		
Theoretical splitting force N/L		1500 / 1800 t		
Consumables				
Darda Special Lubricant				
Ordering information				
Article no. with N-wedge set ²	8381 0420 80	8381 0422 82	8381 0423 82	
Article no. with L-wedge set ²	8381 0420 81	8381 0422 85	8381 0423 85	
Without wedge set ² Without mounting plate	³ Depending on carrier lifting	capacity Mounting plates for	various carriers on request.	

Rock Splitters C20

Typical applications and possibilities of use

The C20 Rock Splitters break large boulders and solid rock in a short period of time, e.g. in mining and shaft construction as well as in tunneling for cross passages.

The working method is quiet, safe and generates practically no vibrations or dust, unlike demolition hammers or explosives. It offers demolition contractors a productive alternative in areas where potentially disruptive demolition methods are not permitted, such as near hospitals. The C20 is also the safe alternative compared to hand-held tools such as pneumatic demolition hammers, whose heavy vibrations cause fatigue and physical injury over time.

Using the C20 with a Brokk demolition robot enables the operator to work from a safe distance with the remote control and harness – typically 10 to 20 meters.

All in all, the C20 Rock Splitters increase productivity in industries such as mining, quarrying, tunneling, construction and demolition.









Darda worldwide

Our dealers



Albania Finland Algeria France Andorra Georgia Argentina Germany (headquarters) Great Britain Australia Austria Greece Bangladesh Hong Kong Belgium Hungary Bosnia and Herzegovina Iceland India Brazil Bulgaria Indonesia Canada Ireland Chile Italy China Japan Colombia Kuwait Croatia Luxembourg Czech Republic Malaysia Denmark Mexico

Slovenia Montenegro Singapore Morocco Nepal Spain Netherlands Sri Lanka New Zealand South Africa South Korea Nigeria Sweden Norway Switzerland Oman Taiwan Panama Thailand Paraguay Peru Tunisia Poland Turkey Ukraine Portugal United Arab Emirates Qatar

Romania Uruguay
Russia USA
Serbia Vietnam

Slovak Republic



